

making Belfast safer

Belfast Policing and Community Safety Partnership 2025/2026 Action Plan

Planning Process

Belfast Policing and Community Safety Partnership (PCSP) has developed its annual Action Plan for the period April 2025 to March 2026 based on the findings outlined within its 2025-2028 Strategic Assessment alongside a very significant Member planning process.

The 2025-2028 Strategic Assessment was undertaken to ensure that the priorities previously identified continue to reflect priority policing and community safety issues in the area and was informed by analysis of information provided by statutory partners, as well as the results of ongoing engagement and consultation on policing and community safety across Belfast.

Overview of Planning Process								
Stages	Timeline							
PCSP Staff review of project delivery	October 2024							
All-Member Review of Independent Evaluation Process of Projects	15 th January 2025							
Update 2022/2025 Strategic Assessment to include analysis of information provided by statutory partners, statistics, consultation & policy documents related to PCSP priorities	January – March 2025							
Engagement meetings with PCSP staff, internal Council Units and key stakeholders	December 2024 – March 2025							
Engagement meetings with Political, Independent and Designate Members	January – February 2025							
All-Member (D)PCSP Planning Workshop	10 th February 2025							
Electronic Community Safety Survey	14 th February – 11 th April 2025							
4 DPCSP Area public consultation sessions	24 th – 27 th February 2025							
Draft Strategic Assessment/Action Plan submitted to Joint Committee	28 th February 2025							
(D)PCSP Meetings to seek final approval of Area/Belfast Action Plan & Strategic Assessment	11 th – 31 st March 2025							
Final Strategic Assessment/Action Plan submitted to Joint Committee	1 st April 2025							

In the development of this Action Plan, cognisance was also taken of the following:

- Draft Programme for Government Outcomes Framework 2024-2027
- Department of Justice Business Plan 2023/2024
- The Community Safety Framework
- The Northern Ireland Policing Plan 2020-2025 and the Annual Performance Plan 2023/2024
- The Draft Northern Ireland Policing Board Corporate Plan 2025-2030
- Criminal Justice Inspection (CJINI) Report An Inspection of Community Safety and Local Policing Arrangements in Northern Ireland
- Public Satisfaction Surveys
- Together: Building a United Community NI Good Relations Indicators 2023 Report
- Fresh Start the Stormont Agreement and Implementation Plan
- Tackling Paramilitary Activity, Criminality and Organised Crime Programme
- Belfast City Council's Good Relations Plan
- The Belfast Agenda 2024-2028

Strategic Priorities

This 2025/2026 Belfast PCSP Action Plan has been structured in line with the new planning guidance issued by the Joint Committee on 27th September 2024, and projects are presented within each of the Strategic Priorities as detailed below.

Strategic Priority 1 - To ensure effective delivery in response to local need, and improve the visibility and recognition of the work of the PCSP through effective consultation, communication, and engagement through:

- carrying out meaningful engagement in the district with the local community, relevant statutory partners / agencies, businesses and the community & voluntary sector in the development and implementation of PCSP Action Plans.
- ensuring ongoing two-way engagement in the district with the local community, relevant statutory partners / agencies, businesses and the community & voluntary sector to provide a problem-solving forum to identify effective solutions to local issues, ensuring sufficient flexibility to address issues as they emerge, and seeking relevant expertise from the designated organisations as appropriate.
- using a range of platforms, including multi-media, to communicate and promote the work of the PCSP.
- increasing awareness of the work of the PCSP.

Strategic Priority 2 - To improve community safety by prioritising and addressing local community safety issues, tackling crime and anti-social behaviour through:

- utilising the partnership created by the statutory, elected and independent/ community membership of the PCSP to initiate and lead work to improve community safety and tackle ASB locally.
- working in partnership to develop outcome and locality focused interventions to address the most pressing crime types and behaviours impacting local community safety, as evidenced by local need, with appropriate targets and indicators so that impacts can be measured.
- drawing on best practice, promote early intervention and collaborating effectively to improve PCSP-supported projects and programmes that address the underlying causes of ASB, crime and the fear of crime in the community, including, where appropriate, a focus on changing behaviours.
- enhancing safety and feelings of safety, in particular for those who might be more vulnerable.
- engaging with partners in the district, to horizon scan in order to respond to and re-direct resources to respond to emerging local community safety issues.
- having cognisance of the Community Safety Framework in developing local plans, and providing a feedback loop to the Community Safety Board on local issues in order to inform community safety policy development and vice versa.
- providing comprehensive community input into decision making processes about tackling actual and perceived anti-social behaviour and giving feedback to the community on the effectiveness of interventions on meeting outcomes.

Strategic Priority 3 - To support confidence in policing, including through collaborative problem solving with communities through:

- ensuring local accountability through the Policing Committee's role in monitoring police performance.
- identifying priorities from the PCSP Plan for consideration in the development of the local Policing Plan which are consistent with the Northern Ireland Policing Plan.
- providing views to the District Commander through the Policing Committee and supporting the PSNI to engage with the community to identify and address local problems.

- delivering initiatives that link to identified local problems that impact confidence in policing.
- carrying out meaningful local events aimed at increasing PSNI engagement with local communities to build and strengthen public confidence in policing.
- delivering PCSP initiatives in the hardest to reach communities.
- providing a platform for the PCSP and PSNI to engage with young people, including on the themes of upholding the rule of law, and of ways of increasing confidence in policing.
- building community confidence in the rule of law by helping mitigate the harm caused to people and communities by paramilitarism, criminality and organised crime consistent with wider Programme for Government objectives and through use of co-design principles, where appropriate.

A Review of 2024/2025 Belfast PCSP Action Plan

A Turning the Curve Exercise was undertaken in January 2025 to review the 2024/2025 PCSP Action Plan to ensure that projects and initiatives adequately contributed towards the overall outcome. Also taken into consideration were the Department of Justice's current Departmental Priorities in relation to Community Safety:

- ASB
- Drugs and Alcohol Abuse
- Hate Crime
- Domestic and Sexual Abuse
- Cyber Crime
- Vulnerabilities from Organised crime (including paramilitary linked criminality)

The Turning the Curve Exercise

Project	Turning the Curve Exercise for Belfast PCSP Projects in 2024/2025 PCSP Action Plan	Continue	Adjust	Stop
(D)PCSP Effective Delivery	Continue.			
(Meetings/Briefings)				
Independent Evaluations	Adjust - Incorporate External Project Evaluations into the Action Plan development			
Strategic Assessment and Action	process:			
Planning	 Completion of the 2025-2029 Strategic Direction 			
	2025/2026 External Projects Evaluations			
	• 2026/2027 PCSP Action Plan			
PCSP Awareness Raising	Continue.			
Young People ASB Projects	Adjust – Diversionary Youth Engagement (DYE) Projects to continue and any other			
	Young Peoples' ASB Projects to be incorporated into the Belfast (D)PCSP Community			
	Safety Grants.			
ASB Reactive Projects	Continue - Ongoing need and positive evaluations.			
Interfaces Project - North	Adjust - Incorporate into Belfast (D)PCSP Community Safety Grants.			
Schools Awareness Project – North	Adjust - Contract has ended in North however similar work to be delivered in East.			
Network Support Project - West	Continue - Ongoing need demonstrated.			
Wider University and Lower Ormeau	Continue - Ongoing need demonstrated.			
Intervention Project (WULO) – South				
Responding to Local Needs	Adjust - Incorporate into Belfast (D)PCSP Community Safety Grants.			
Adults Support Programme (Alcohol	Adjust - Contract will be coming to an end and new procurement exercise currently			
and Drugs Misuse)	being completed.			
Children and Young Persons	Adjust - Incorporate into Belfast (D)PCSP Community Safety Grants.			
Programme (Alcohol and Drugs				
Misuse)				
Domestic and Sexual Violence and	Continue - Ongoing need demonstrated through positive delivery and outcomes in			
Abuse	year.			
Talking about Sexual Consent	Stop - Contract has ended and any identified need will be incorporated into the			
	Domestic and Sexual Violence and Abuse contract.			
Hate Crime Initiatives	Continue - Ongoing need evidenced and Project to be extended to North.			
Primary School Aged Cyber Safety	Stop - Contract has ended and NSPCC and SBNI have comprehensive packages.			
Older Adults Cyber Safety	Continue - Ongoing need evidenced.			

Project	Turning the Curve Exercise for Belfast PCSP Projects in 2024/2025 PCSP Action Plan	Continue	Adjust	Stop
Home Security Service	Continue - Ongoing need evidenced with additional beneficiaries including older			
	people, victims of hate crime, domestic violence and repeat victims being added to			
	the Service.			
Spring Safety Event	Continue – Ongoing need demonstrated with very positive feedback from attendees			
	and Partners.			
Safer at Home	Stop - Contract has completed and a new approach to be developed for older and			
	other vulnerable adults.			
Youth Empowerment Project	Continue - Ongoing need evidenced alongside positive delivery in year.			
Belfast City Centre Initiatives	Continue - Critical need evidenced alongside positive feedback from Partners.			
City Centre - SISS	Continue - Critical need evidenced alongside positive feedback from Partners.			
Complex Lives	Adjust - Ongoing need demonstrated through positive delivery and outcomes in year			
	with additionality to be provided via the Multi-Agency Support Hub (MASH).			
Road Safety	Continue - And increase work with PSNI Roads Policing.			
Neighbourhood Watch	Continue - Required in PCSP Action Plan.			
Policing Committees	Continue - Required in PCSP Action Plan.			
Confidence in Policing	Continue - Ongoing need demonstrated through positive delivery and outcomes in			
	year and growing links with other thematic areas of the Action Plan.			
Community Safety Initiative (CSI) -	Continue - Ongoing need and positive evaluations.			
West				
Organised crime including	Stop - Signpost to EPPOC Programme but continue to promote Campaigns via social			
paramilitarism	media.			

As a result of the Turning the Curve Exercise the following themes have been identified as local priorities:

Strategic Priority 1	 PCSP Effective Delivery External Project Evaluations, Planning and Development Communication, Engagement and Awareness Raising
Strategic Priority 2	 Antisocial Behaviour Alcohol and Drugs Misuse Domestic and Sexual Violence and Abuse Hate Crime and Fear of Hate Crime Cyber Safety Feel Safer – includes At Home, Older People and Younger People Feel Safer – City Centre Road Safety Improve Community Safety
Strategic Priority 3	 Engagement to Build Confidence in Policing Collaborative Problem Solving

There is headline data for each of the priorities and further information can be found in the Strategic Assessment and Whole Population Report Cards.

Strategic Priority 1

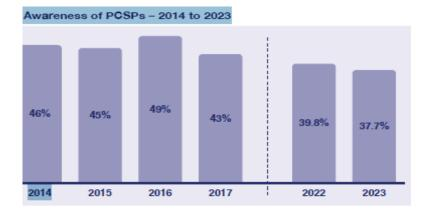
To ensure effective delivery in response to local need, and improve the visibility and recognition of the work of the PCSP through effective consultation, communication and engagement.

Northern Ireland Policing Plan - Community Policing Survey

Results from the 2023 Northern Ireland Policing Plan Community Policing Survey found that:

- Just over one third of respondents (37.7%) had heard of PCSPs.
- More than half (53%) felt the PCSP helped improve policing in the local area.
- Almost one-third (31.7%) felt the primary role of PCSPs was to communicate/liaise with communities; 29.6% felt that the primary role of PCSPs was to improve community safety; 12% felt the primary role of PCSPs was to support community confidence in policing; and 9% felt the primary role was to address local policing issues. 17.9% of respondents did not know what the primary role of PCSPs was (down from 20.5% in 2022).

Indicators



Belfast PCSP Online Community Safety Survey

The 2024 Belfast PCSP online Community Safety survey conducted between December 2023 and January 2024 received 162 responses. The survey found that:

- 65.4% of respondents had heard of PCSPs.
- 46% knew what the PCSP does.
- 30% had engaged with or attended PCSP events.
- 14% followed the PCSP on social media.

Strategic Priority 1	To ensure effective delivery in response to local need and improve the visibility and recognition of the work of the PCSP through effective consultation, communication and engagement.							
Project Name	Aims and Description	Key Activities	Start Date	End Date	Resource or Cost	Performance Measures	Report Quarter	
Effective	Operate effective	(D)PCSP Effective Delivery	April	March	£17,000 - Total	How much did we do?	2,3,4	
Delivery	(D)PCSPs in Belfast.		2025	2026		# PCSP Meetings/Briefings		
		Private Meetings.			PCSP - £4,000	# Public Meetings held		
					North - £3,000	# participants attending Public		
		Policing Committee			South - £3,000	Meetings		
		Meetings.			East - £4,000			
					West - £3,000	How well did we do it?		
		All Member Briefings.				#% participants who report		
						satisfaction with Public Meetings		
		Public Meetings.						
						Is anyone better off?		
						#% participants with an increased		
						awareness of the PCSP and its work		
						to address policing and community		
						safety issues		
Planning and	Effective delivery.	Action Planning/External	April	March	PCSP - £30,000	How much did we do?	4	
Development		Evaluations	2025	2026		# Projects evaluated		
						# All Member Evaluation Briefings		
		2025-2028 Strategic				# Evaluation reports		
		Direction.						
						How well did we do it?		
		2025/2026 External				#% participants who report		
		Project Evaluations.				satisfaction with the consultation/		
						planning sessions		
		2026/2027 Action Plan				#% Members who report		
		Development.				satisfaction with the consultation/		
						planning sessions		
						Is anyone better off?		

						#% participants with an increased awareness of the PCSP and its work #% Members feel confident that the PCSP is providing a policing and community safety benefit	
Effective communication, engagement & awareness raising with the public	Increase the visibility and recognition of the work of the PCSP.	Awareness Raising Promotion of PCSP events/initiatives and work on social media. Resources to promote projects and partnership working and to facilitate PCSP Members engagement activity in the promotion of the PCSP.	April 2025	March 2026	PCSP - £3,000	# social media posts relating to PCSP work How well did we do it? #% of social media likes on PCSP related posts Is anyone better off? #% increase in social media reach #% increase in PCSP Facebook followers Note: details of engagement events/meetings are contained within SP1 meetings and SP2 thematic project lines and SP3 confidence in policing.	2,3,4

Strategic Priority 2

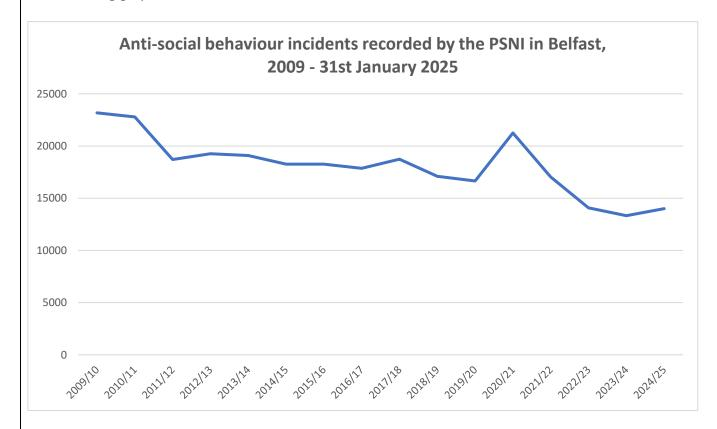
Indicators

To improve community safety by prioritising and addressing local community safety issues, tackling crime and anti-social behaviour

PSNI Statistics

Police recorded anti-social behaviour incidents had been decreasing since the start of the PSNI's data series in 2006/07, with levels falling to around three-fifths of the initial total by the end of 2019/20. The introduction of lockdown measures and other restrictions relating to the Covid-19 pandemic led to a significant increase in levels of anti-social behaviour recorded during 2020/21. Following the removal of Covid restrictions, there has been a general downward trend in anti-social behaviour incidents. PSNI data for the 12 months from 1st February 2024 to 31st January 2025 highlights that:

The following graph charts PSNI recorded anti-social behaviour incidents in Belfast between 2009/2010 and 31st January 2025.



PSNI Overall Recorded Crime by Policing District 2021-2024

	April 2021 -	April 2022 -	April 2023 -
	March 2022	March 2023	March 2024
Belfast City	32,881	35,247	33,295
North	9,867	10,438	9,939
South	11,171	11,949	11,250
East	5,745	6,069	5,696
West	6,098	6,791	6,410

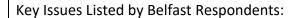
Northern Ireland Policing Plan - Community Policing Survey

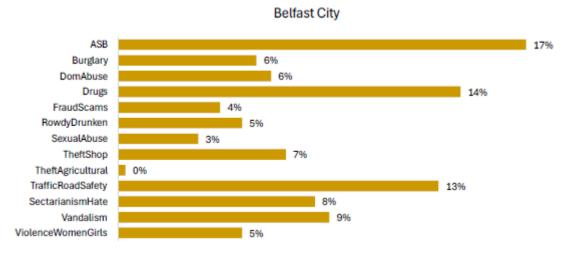
The Community Policing Survey asked respondents to choose from a list of the key local issues affecting them.

The previous Community Policing Survey which took place in 2023 cited the most frequent issues identified by all respondents as **anti-social behaviour** (17%), **drugs** (including use, addiction and dealing) (14%), **traffic issues** (10%) and **violence against the person** in terms of **domestic abuse** (6%), **sexual abuse/violence** (5%) and **violence against women and girls** (5%) combined made up 16% of responses.

In the 2024 survey, one third of those responding as individuals (rather than organisations) selected issues of **anti-social behaviour** (16%) and **drugs** (including use, addiction and dealing) (16%). **Traffic and road safety** made up a further 14% of issues of concern.

Almost half (64%) of respondents providing views on behalf of organisations or businesses selected anti-social behaviour (18%), drugs (use, addiction, dealing) (15%) and traffic or road safety concerns (13%) as their 3 key issues.





Belfast PCSP Online Consultation Survey

The Belfast PCSP consultation survey between December 2023 and January 2024 found that:

- the five most commonly identified concerns were **drug dealing** (87%), **drug misuse** (75%), **road traffic offences** (53%) and **anti-social behaviour** (48%).
- 62% of respondents to the PCSP consultation survey between December 2023 and January 2024 believed that **anti-social behaviour** was an issue in their local area (**littering**, **drugs/substance misuse** and **vandalism** were the three areas of most concern).

Strategic Priority 2	To improve community safety by prioritising and addressing local community safety issues, tackling crime and anti-social behaviour							
Project Name	Aims and Description	Key Activities	Start Date	End Date	Resource or Cost	Performance Measures	Report Quarter	
Antisocial	Provide information,	Detached Youth	April	March	£63,300 - Total	How much did we do?	2,3,4	
Behaviour	capacity building and	Engagement (DYE)	2025	2026		# deployments		
	services to tackle				North - £19,160			
	antisocial behaviour.	Deliver DYE to prevent			South - £7,140	How well did we do it?		
		antisocial behaviour, de- escalate issues and			East - £25,000 West - £12,000	#% young people engaged		
		safeguard vulnerable				Is anyone better off?		
		young people.				#% participants with improved awareness of policing and community		
						safety issues		
						#% deployments where young people		
						were sign posted to support services		
						#% deployments where young people		
						were sign posted towards		
						diversionary activities		
						#% deployments where young people		
						were sign posted towards centre-		
			a '1			based youth work activities	2.2.4	
		Reactive Projects	April	March	£24,000 - Total	How much did we do?	2,3,4	
			2025	2026	Namba C11 FOO	# participants		
		Flexible practical support to react to identified			North - £11,500	# sessions/activities		
		community safety issues			South - £6,500 East - £6,000	How well did we do it?		
		in local communities.			Edst - E0,000	#% participants who report		
		in local communities.				satisfaction with activities		
						Is anyone better off?		
						#% participants with improved		
						awareness of policing and community		
						safety issues		

Project Name	Aims and Description	Key Activities	Start Date	End Date	Resource or Cost	Performance Measures	Report Quarter
		Schools Awareness	Sept	March	East - £2,530	How much did we do?	4
		Project - East	2025	2026		# participants # sessions	
		Proactive projects that engage young people and				How well did we do it?	
		encourage them away from risk-taking				#% participants who report satisfaction with activities	
		behaviours such as ASB and interface violence and into positive				Is anyone better off? #% participants with improved	
		community activities.				awareness of policing and community safety issues	
	Support local	Community/Network	April	March	£70,000 - Total	How much did we do?	2,3,4
	structures to identify	Support Project -	2025	2026		# Member updates provided	
	and address local	North/West			North - £35,000	# monthly emails provided	
	policing and				West - £35,000	# PCSP meetings attended	
	community safety	A strategic approach to				# Policing and Community Safety	
	issues.	support local				priority issues addressed by West	
		infrastructure to address				Belfast Community Safety Forum as	
		policing and community safety issues – funding for				agreed by West Belfast DPCSP	
		Network Support				How well did we do?	
		Coordinators to support				#% Complaints received in relation to	
		the Community Safety				contract	
		Forums across					
		North/West Belfast.				Is anyone better off?	
						Quarterly case studies to show	

Strategic Priority 2	To improve communit	y safety by prioritising and a	ddressin	g local cor	mmunity safety issu	es, tackling crime and anti-social behavio	our
Project Name	Aims and Description	Key Activities	Start Date	End Date	Resource or Cost	Performance Measures	Report Quarter
						#% Community safety groups who report that they have better working relationships with North/West Belfast DPCSPs #% Community safety groups report there is better information,	
						coordination and sharing #% projects which provided a policing/community safety benefit to communities/residents	
		Wider University and Lower Ormeau (WULO) Intervention Project - South	Sept 2025	March 2026	South - £15,000	# partners # programmes/services commissioned/delivered	3,4
		An integrated interagency approach to neighbourhood regeneration in the Holyland area to address				How well did we do it? #% participants/partners effectively engaged % activities completed on time	
		societal issues around crime, anti-social behaviour, community cohesion and wellbeing of residents.				Is anyone better off? #% partners reporting increased ability to engage with wider WULO community (Q3-Q4) #% participants with improved	
						awareness/knowledge/understanding of community safety issues in WULO area (Q3-Q4) #% participants feeling safer as a result of activity (Q4)	

Strategic Priority 2	To improve community	To improve community safety by prioritising and addressing local community safety issues, tackling crime and anti-social behaviour							
Project Name	Aims and Description	Key Activities	Start Date	End Date	Resource or Cost	Performance Measures	Report Quarter		
Alcohol	Provide services,	Member Briefing/Public	April	August	Included in	Included in effective delivery	2		
and Drugs	information, and	Meeting	2025	2025	meeting costs				
Misuse	capacity building to								
	support people likely	To consider the context							
	to become involved in	across Belfast with							
	the criminal justice	Designated Members,							
	system due to their	other statutory agencies,							
	alcohol or drug	and key voluntary							
	misuse.	community organisations.							
		To consider project							
		evaluations and the							
		impact of PSCP funded							
		services.							
		To consider the way most							
		appropriate role for PCSPs							
		in relation to the issue.							
		This will inform our future							
		direction on this theme.							
		Support Programme	Sept	March	PCSP - £40,000	How much did we do?	3,4		
			2025	2026		# participants/clients			
		Support for people at risk				# sessions			
		of involvement with the							
		criminal justice system				How well did we do it?			
		because of their alcohol							
		or drug misuse.							

	#% participants who report satisfaction with the project - to be evidenced and reported Q4	
	Is anyone better off?	
	#% participants with improved personal	
	circumstances and changed behaviours	
	towards alcohol and drugs usage	

Strategic Priority 2	To improve communit	ty safety by prioritising and addre	essing local	community	safety issues, t	ackling crime and anti-social beh	aviour
Project Name	Aims and Description	Key Activities	Start Date	End Date	Resource or Cost	Performance Measures	Report Quarter
Domestic and	Work with Belfast	Member Briefing/Public	Sept	Dec	Included in	Included in effective delivery	3
Sexual	Area Domestic and	Meeting	2025	2025	meeting		
Violence and	Sexual Violence and				costs		
Abuse	Abuse Partnership (BADSVAP) and their members to tackle domestic and sexual abuse.	To consider the context across Belfast with designated members, other statutory agencies, and key voluntary community organisations. To consider project evaluations and the impact of PSCP funded services To consider the way most appropriate role for PCSPs in relation to the issue. This will inform action planning for 2026/2027.					
		Domestic & Sexual Violence & Abuse Information and capacity building programme.	June 2025	March 2026	PCSP - £40,000	How much did we do? # participants # sessions # resources developed/ disseminated	3,4
						How well did we do it? #% participants who report satisfaction with activities	

	Is anyone better off? #% participants with improved level of awareness, knowledge and understanding #% participants who are more likely to report to appropriate	
	organisations	

Strategic Priority 2	To improve commur	nity safety by prioritising and addres	sing local	communit	y safety issues, ta	ckling crime and anti-social behav	viour
Project Name	Aims and Description	Key Activities	Start Date	End Date	Resource or Cost	Performance Measures	Report Quarter
Hate Crime	Work with Good	Member Briefing/Public Meeting	Nov	March	Included in	Included in effective delivery	4
and Fear of	Relations and the		2025	2026	meeting costs		
Hate Crime	Regional Hate	To consider the context across					
	Crime Delivery	Belfast with designated					
	Group, and various	members, other statutory					
	Hate Crime centred	agencies, and key voluntary					
	networks across	community organisations.					
	the city to provide						
	information,	To consider project evaluations					
	capacity building	and the impact of PSCP funded					
	and services to	services					
	address hate crime,						
	the fear of hate	To consider the way most					
	crime and support	appropriate role for PCSPs in					
	victims across	relation to the issue.					
	Belfast.						
		This will inform action planning					
		for 2026/2027.					
		Hate Crime Initiatives	Sept	March	£6,000 - Total	How much did we do?	3,4
			2025	2026		# participants	
		PCSP led collaboration to			PCSP - £3,000	# sessions	
		progress work to prevent and			North - £1,000	# resources	
		address hate crime in Belfast.			South - £1,000		
					East - £1,000	How well did we do it?	
		Focusing work around 3 key				#% participants reporting	
		pillars – Supporting Victims,				satisfaction with activities	
		Increasing Reporting and					
		Improving Confidence.				Is anyone better off?	
						#% participants/partners with	
						improved awareness,	

Hate Crime Community Dialogues Training.	knowledge and understanding of hate crime
Continue to support Victim Support/HCAS initiatives including Annual Conference.	

Strategic Priority 2	To improve communi	ty safety by prioritising and addres	ssing local	communi	ty safety issues, ta	ckling crime and anti-social behavio	our
Project Name	Aims and Description	Key Activities	Start Date	End Date	Resource or Cost	Performance Measures	Report Quarter
Feel Safe	Provide information, capacity building and services that will help older and other adults at risk of harm to feel safer.	Home Security Service Home security assessment and installation of appropriate equipment for victims of crime: • domestic burglary and over 60 years of age • hate motivated crime • domestic abuse crime • repeat victims of crime	April 2025	March 2026	PCSP - £20,000	# referrals # home visits # homes fitted with security equipment # items of security equipment fitted How well did we do it? #% participants who report satisfaction with the home security service Is anyone better off? #% participants who report they feel safer due to the home security service	2,3,4
		A large scale multi-agency event providing free practical and informative advice and guidance on a range of community safety topics to members of the public.	March 2026	March 2026	PCSP - £10,000	# partners participating # attendees How well did we do it? #% participants who report satisfaction with activities Is anyone better off? #% participants with an increased awareness of the PCSP	4

					and its work to address policing and community safety issues #% attendees who report feeling safer as a result of the information provided.	
Support	to Protect to help older and other risk of harm to feel	Nov 2025	March 2026	£13,945 - Total North - £4,000 South - £4,000 East - £4,000 West - £1,945	How much did we do? # participants # sessions How well did we do it? #% participants who report satisfaction with activities Is anyone better off? #% participants with improved level of awareness, knowledge and understanding #% participants who are more likely to report to appropriate organisations	4
	o help older adults e online.	Nov 2025	March 2026	£16,000 - Total North - £4,000 South - £4,000 East - £4,000 West - £4,000	# participants # sessions How well did we do it? #% participants who report satisfaction with activities Is anyone better off? #% participants with improved level of awareness, knowledge and understanding	4

		#% participants who are more likely to report to appropriate	
		organisations	

Strategic Priority 2	To improve community	To improve community safety by prioritising and addressing local community safety issues, tackling crime and anti-social behaviour										
Project Name	Aims and Description	Key Activities	Start Date	End Date	Resource or Cost	Performance Measures	Report Quarter					
Feel Safe	Provide information,	Youth Empowerment	Sept	March	£18,000 - Total	How much did we do?	3,4					
	capacity building and	Programme (YEP)	2025	2026		# participants						
	services that will help				PCSP - £3,000	# sessions						
	children and young	Proactive engagement with			South - £5,000							
	people to feel safer.	schools to understand the			East - £10,000	How well did we do it?						
		community safety needs of				#% participants who report						
		young people.				satisfaction with activities						
		Citywide Youth Conference to				Is anyone better off?						
		raise awareness of issues of				#% stakeholders						
		importance to young people.				(schools/teachers/leaders) are						
						confident that they are						
		Development of initiatives that				improving community safety						
		seek to include Young People in				locally						
		Care.				#% participants reporting						
						improved awareness,						
		Projects/initiatives/productions				knowledge or understanding of						
		that help support young				the topics discussed						
		peoples' community safety										
		needs.										

Strategic Priority 2	To improve communi	ty safety by prioritising and add	ressing l	ocal comn	nunity safety issue	s, tackling crime and anti-social behav	iour
Project Name	Aims and Description	Key Activities	Start Date	End Date	Resource or Cost	Performance Measures	Report Quarter
Feel Safe – City Centre	Area specific work to improve community safety and feelings of safety in the City Centre.	Support the deployment of resources, including SNOs, on key dates or in response to tensions and emerging hot spots in the City Centre. Support Volunteer Groups and City Centre Tasking. Promotion of safety messaging at key times and/or key groups. Development of links with BIDs, Universities, Healthy Cities, Chamber of Commerce, Translink and other key stakeholders.	April 2025	March 2026	PCSP - £16,000	# deployments/engagements # partners/participants # meetings/events # messages promoted How well did we do it? # onward referrals #% participants who report satisfaction with activities Is anyone better off? # participants with changed behaviour &/or circumstances as a result of the activity (case studies) #% partners feeling supported, confident and equipped to deliver their objectives	2,3,4
		Street Injecting Support Services (SISS) Provide a flexible response to need and highly visible reassurance to the public and business owners.	April 2025	March 2026	PCSP - £50,000	How much did we do? # exchanges/engagements # discarded sharps removed # naloxone supplied and administered # signposts to other agencies How well did we do it?	2,3,4

					Partner satisfaction statements (Q4) Is anyone better off? #% clients with improved circumstances (via case studies)	
Support the work of Complex Lives and the Multi-Agency Support Hub (MASH).	Enable effective partnership working and cooperation to improve the personal circumstances of the clients by supporting Complex Lives and the Belfast Multi Agency Support Hub (MASH).	April 2025	March 2026	PCSP - £39,000	# participants # partnership meetings How well did we do it? #% partners who report satisfaction with the programme Is anyone better off? #% participants with changed behaviour and circumstances – (Q4)	2,3,4

Strategic Priority 2	To improve co	To improve community safety by prioritising and addressing local community safety issues, tackling crime and anti-social behaviour									
Project Name	Aims and Description	Key Activities	Start Date	End Date	Resource or Cost	Performance Measures	Report Quarter				
Road Safety	Increase awareness and knowledge of road safety.	 Road Safety Specifically includes: Promote the key messages from the Road Safety Strategy Speed Indicator Device maintenance. Support for PSNI led Road Safe Road Shows 	April 2025	March 2026	£6,900 - Total PCSP - £2,000 North - £1,500 South - £1,500 East - £1,000 West - £900	# participants # sessions	2,3,4				

Strategic Priority 2	To improve community	safety by prioritising and add	ressing loca	al communi	ty safety issues, tacl	kling crime and anti-social behavio	our
Project Name	Aims and Description	Key Activities	Start Date	End Date	Resource or Cost	Performance Measures	Report Quarter
Improve	Belfast (D)PCSP	(D)PCSP Grants	August	March	£100,428 - Total	How much did we do?	3,4
Community	Grants		2025	2026		# participants	
Safety		Offer grants which support			PCSP - £15,000	# programmes	
	Support local groups	local communities to			North - £25,000	# sessions	
	to improve	improve policing and			South - £25,271	# applications received	
	community safety by	community safety.			East - £25,000	# grants awarded	
	addressing local				West - £10,157		
	issues.	Good Practice Showcasing				How well did we do it?	
						#% participants who report	
	Local priorities will be	To host an annual event				satisfaction with activities	
	agreed by each PCSP and included in guidance as: "PCSP	that showcases good practice amongst grant recipients and supports				Is anyone better off?	
	would particularly	networking.				#% stakeholders are confident	
	welcome applications					that they are improving	
	for projects in relation					community safety locally	
	to "					#% participants reporting	
						improved community safety	
						from participating in the	
						project (slight amendments	
						may be necessary depending	
						on project awarded)	

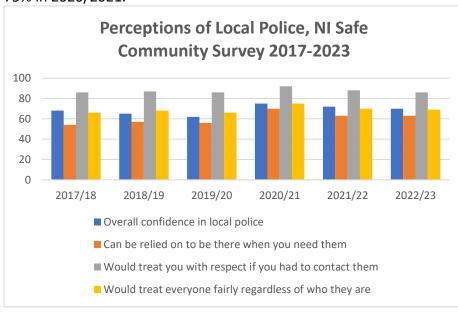
Str	at	egi	C
Pri	or	ity	3
orth	er	n	
_	_	_	

To support confidence in policing, including through collaborative problem solving with communities

Northern Ireland Safe Community Telephone Survey Findings from the 2022/2023 Northern Ireland Safe Community Telephone Survey (NISCS) completed by 3,413 respondents aged 16+ highlight that:

- 35% of all Safe Community Survey reported crime was reported to the police. Of the various crime categories covered, burglary (46%) and vandalism (44%) displayed some of the highest reporting rates. This is a decrease from reporting rates of 43% in 2021/2022 (and burglary reporting rates in 2021/2022 were 70%).
- With regards to community engagement, there has been a decline in respondent perceptions with regards to this since 2020/2021. In 2022/2023, 33% of respondents agreed that the local police and other agencies seek people's views about the anti-social behaviour and crime issues that matter. This is a decrease from the figure of 38% in 2021/2022 (which itself was a decline from 42% in 2020/2021).
- Overall confidence in engagement (based on a composite measure) in 2022/2023 was 37% which was lower than the 42% identified in 2021/2022.

The chart below highlights several indicators in relation to respondent confidence in local police since 2017/2018. In terms of the local police, findings suggest that, in 2022/2023, 54% rated their local police as doing an excellent or good job, similar to the figure of 55% in 2021/2022 but a decrease from 62% in 2020/2021. 70% expressed overall confidence in their local police (the corresponding figure was 72% in 2021/2022 and 75% in 2020/2021.



Strategic Priority 3	To support confidence in policing, including through collaborative problem solving with communities							
Project Name	Aims and Description	Key Activities	Start Date	End Date	Resource or Cost	Performance Measures	Report Quarter	
Engagement to Build Confidence in Policing	Carry out meaningful local events aimed at increasing PSNI engagement with local communities to build and strengthen public confidence in policing.	Neighbourhood Watch	April 2025	March 2026	£750	How much did we do? # NHW Schemes # households covered by all schemes # NHW Coordinators # NHW Coordinator sessions How well did we do it? #% of NHW coordinators who report satisfaction with the session Is anyone better off? #% of NHW member households who believe their area is safer as a result of the scheme	2,3,4	
		(D)PCSP Policing Committees Facilitate and hold Policing Committee Private Meetings, themed Public Meetings, and Local Policing Plan Meetings.	April 2025	March 2026	Included in meeting costs	Included in effective delivery	2,3,4	

Strategic Priority 3	To support confidence in policing, including through collaborative problem solving with communities							
Project Name	Aims and Description	Key Activities	Start Date	End Date	Resource or Cost	Performance Measures	Report Quarter	
Collaborative	Provide a	Confidence in Policing Projects	April	March	£43,472 - Total	How much did we do?	2,3,4	
Problem	platform for		2025	2026		# participants		
Solving	PSNI to	Support PSNI led practical			PCSP - £2,047	# sessions/activities		
	engage with	opportunities for NPTs to develop			North -	# resources distributed		
	local	meaningful, trust-based			£9,000/£5,752			
	communities	relationships with local			South -	How well did we do it?		
	to increase	communities.			£5,000/£4,249	#% participants who report		
	confidence in				East -	satisfaction with activities		
	policing.	Crime prevention equipment and			£9,000/£8,000			
		resources.			West - £424	Is anyone better off?		
						#% participants with improved		
	Crime prevention advice and				confidence in Policing			
		awareness.				#% participants reporting improved		
						knowledge and understanding		
						(wording will be added to reflect aim		
						of the project/event)		
		Community Safety Initiative (CSI)	April	March	West - £45,000	How much did we do?	2,3,4	
		– West	2025	2026		# resources distributed		
						# workshops and events delivered		
		Build confidence in policing by				# Steering Group meetings		
		collaboratively problem solving				# different issues addressed		
	with residents, supporting them to							
	participate directly in the criminal				How well did we do it?			
	justice processes from reporting				# open cases at the start of the quarter			
	to resolution of issues using a case				# new case files opened this quarter			
		file approach.				# case files closed this quarter		
						# still open cases the end of the		
						quarter		
						Is anyone better off?		

Priority 3 Project Name	Aims and Description	Key Activities	Start Date	End Date	Resource or Cost	Performance Measures	Report Quarte
						#% participants who have improved confidence to address policing & community safety issues #% participants more likely to report crime directly to PSNI and other statutory agencies #% participants who feel that their policing/community safety issue has improved #% Steering Group Members who agree that the CSI project provides a platform for PSNI to engage with local communities and addresses local problems that impact confidence in policing (Q4) (2 detailed case studies will also be provided each quarter and our quarterly monitoring form has also asked that they capture the different organisations they work with in addressing issues)	